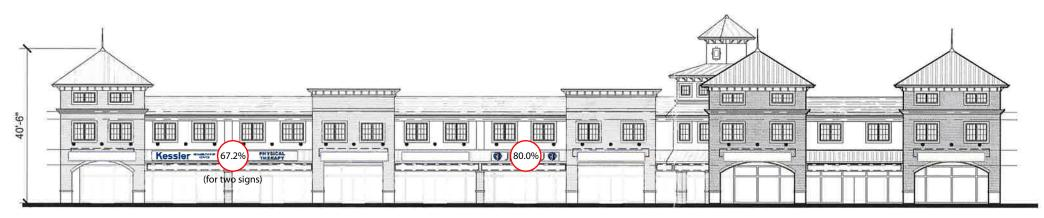
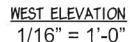



## NORTH ELEVATION 1/16" = 1'-0"







## **TENANT SIGNAGE**

- 1) Aluminum panel panel Color TBD
- 2) Raised aluminum letters Colors & Styles vary
- 3) Gooseneck lighting fixtures

Partial Enlarged Elevation 3/16" = 1'-0"

Fax 973-535-9276 Livingston, NJ 07039 info@signalsign.com

THE GROVE AT MONTGOMERY **ROUTE 206 and BELLE MEAD** MONTGOMERY TWP., NJ

02/11/20

**CUSTOMER: Atlantic Realty Development** 

04/18/16 05/24/16 05/28/19

© Copyright 2016-20, Signal Sign Company, LLC, These plans are the exclusive property of Signal Sign Co\_LLC, and are the result of the original work of its design learn. They are submitted to your company for the sola purpose of your consideration of whether to purchase these plans or to purchase from Signal Sign Co\_LLC, a sign manufactured according to these plans.

DRAWING: SK-1 Distribution or exhibition of these plans to anyone other than employees of your company, or use of these plans to construct a sign similar to the one embodied herein, is expressly forbidd in the event that such exhibition occurs, Signal Sign Co., LLC., expects to be reimbursed 15% of fotal project value in compensation for time and effort entailed in creating these plans.

As Noted (A2)

SCALE: